

MSIS USER MANUAL Office of Federal Programs

Created May 2014 Update #1 June 2015 Updated June 2016

TABLE OF CONTENTS

ACCREDITATION STANDARDS
MSIS INFORMATION
GETTING STARTED
FEDERAL PROGRAMS PERSONNEL
COURSE WORK AREA CODES REPORT
9 Verifying Course Codes
PERSONNEL REPORTS
SPECIAL PROGRAM CODES14
Special Program Codes (cont'd)15
SCHOOL INDICATORS
STUDENT INDICATORS
Student Indicator Report
HOMELESS
HOMELESS REPORT #1 23 HOMELESS REPORT #2 25 RESIDENCY VERIFICATION FORM (SAMPLE) 26
LIMITED ENGLISH PROFICIENT/ENGLISH LANGUAGE LEARNER
LIMITED ENGLISH PROFICIENT/ENGLISH LANGUAGE LEARNER - REPORT #1
IMMIGRANT
Immigrant Report
MIGRANT
MIGRANT REPORT
NEGLECTED OR DELINQUENT
NEGLECTED OR DELINQUENT REPORT #1
FEDERAL PROGRAMS REPORT
MSIS DISTRICT TIMELINE
GLOSSARY
REPORT GLOSSARY

Accreditation Standards

2.1 ASSIGNMENT OF DISTRICT ACCREDITATION STATUS

The Commission on School Accreditation determines the annual accreditation status of all public school districts in the fall of each school year based on verified accreditation data from the previous school year. An annual district accreditation status is assigned based on compliance with Process Standards. Information concerning district compliance with Process Standards is reported to the Commission on an annual basis. See Policy 2.2 below.

The district superintendent and school principals are responsible for ensuring that all data reported to the Mississippi Department of Education is true and accurate as verified by supporting documentation on file in the school district. Reporting false information is a violation of the accreditation requirements set forth by the State Board of Education and may result in the downgrading of the district's accreditation status. After the Commission takes action on accreditation records presented, the district superintendent and the chairperson of the local school board are notified of the status assigned. The decision of the Commission is final unless appealed by the school board of the district to the State Board of Education in accordance with the appeal procedures in Policy 6.4 of this document.

2.9.2 PENALTY FOR THE WITHDRAWAL OF ACCREDITATION

The withdrawal of a school district's accreditation by the Commission on School Accreditation will result in the following:

A school or schools within a district shall be limited to participation in no more than fifty percent (50%) of the regular season of any interscholastic activity, which shall include division/district/regional games,
The interscholastic season schedule for a school or schools within a district shall not include the opening day of season or any type of post season participation, as determined by the Office of Accreditation, and
Cheerleading, drill, and dance squads, speech and debate, choral music and band may participate in district or state contest, but shall not be eligible to receive ratings.

All schedule requests must be submitted in writing to the Mississippi Department of Education, Office of Accreditation, at least thirty (30) days prior to the beginning of the season. **The Office of Accreditation shall pre-approve all schedules and participation in interscholastic activities.** In addition to the suspension of all post season activities, the school district shall not be allowed to participate in jamborees, special games, parades, tournaments, holiday tournaments, or competitions of any nature.

Failure to comply with section 2.9.2 will result in the suspension of ALL interscholastic activities. Failure of a district to have its accreditation reinstated by the Commission on School Accreditation after a period of two (2) calendar years from the date of the withdrawal of accreditation shall result in the immediate suspension of ALL interscholastic activities until the district's accreditation status is reinstated.

Note: Interscholastic activities include, but are not limited to, football, basketball, baseball, track and field, cross country, tennis, golf, volleyball, softball (fast pitch and slow pitch), soccer, wrestling, swimming, power lifting, bowling, archery, cheerleading, drill, and dance squads, speech and debate, choral music, and band.

2.9.5 REINSTATEMENT OF AN ACCREDITED STATUS

Based on the recommendation from the Office of Accreditation or the State Superintendent of Education, the superintendent and school board president of a school district whose accreditation has been withdrawn may file a petition with the Commission on School Accreditation for reinstatement of accreditation to be effective on January 1 or July 1. The Commission on School Accreditation shall require all school districts that petition for reinstatement of accreditation to appear before the Commission on School Accreditation to furnish evidence satisfactory to the Commission that the school district is in compliance with all accreditation standards prior to the reinstatement of accreditation.

5.5 OTHER STATE/FEDERAL PROGRAM AUDITS/EVALUATIONS

When audits or evaluations of other state or federal programs reveal verified noncompliance with state or federal program regulations, the incidents of noncompliance are filed with the Office of Accreditation.

PROCESS STANDARDS

ADMINISTRATION AND PERSONNEL

10. The school district operates with a uniform system of accounts as specified in state law and as prescribed by the State Auditor's Office. {MS Code 37-9-18, 37-37-1, 37-37-3, 37-17-6(17), 37-37-7, 37-37-13, 37-61-19 and 37-61-23}

10.1 The board of education has implemented a fixed asset system of accountability that complies with the standards established by the State Auditor's Office for the verification of fixed assets and the auditing of fixed assets records. {MS Code 37-17-6(17)}

10.2 The financial accounting data and the corresponding annual audit report as submitted to the Mississippi Department of Education reflect no less than a zero fund balance (as defined by generally accepted accounting principles) for all funds of the school district. {MS Code 37-61-19}

10.3 The most recent annual audit report of the school district, as conducted under the guidelines of the State Auditor's Office, indicates that the auditor has issued an unqualified opinion (as defined by generally accepted auditing standards) on the general purpose financial statements of the school district. {MS Code 37-9-18, 37-37-1, and 37-61-23}

10.4 The most recent annual audit report of the school district, as conducted under the guidelines of the State Auditor's Office, verifies the accuracy, validity, and timely reporting of all student data submitted to the MDE, including but not limited to the electronic transmission of student enrollment, attendance, transportation, absenteeism, graduation, dropouts, and any other student data and administrative functions as deemed necessary. {MS Code 37-37-7(2)(b)(c)(d) and 37-37-13}

10.5 The most recent annual audit report of the school district, as conducted under the guidelines of the State Auditor's Office, verifies the accuracy and timely reporting of all reports, other than student data, required for submission to the MDE in accordance with state law and/or State Board of Education policies. {MS Code 37-37-7(2)(e) and 37-37-13}

For a copy of the *Mississippi Public School Accountability Standards;* visit the Mississippi Department of Education website, click the drop down box, select Accreditation, to the left of the page, select Accountability Standards, select Mississippi Public Schools Accountability Standards with the most current year.

MSIS Information

1.1 System Overview

Mississippi Student Information System (MSIS) is a web based application system. It receives student, personnel and district information. The application requires connection to the Internet in order to access the system. The database can be accessed with the installation of a current version of Java. Internet browsers that do not contain Java such as Safari, Firefox and Google Chrome may require the installation of a plug-in before access is available. After the installation of Java, MSIS can be used immediately without further configuration. MSIS displays and reports information received from the Student Administrative Package (**SAP**). The SAP is a separate system that is purchased and maintained at the school and district level.

1.2 User Access Levels

There are specific levels granted to users either as District or School, with a selection from the General User column. Federal Programs Directors have access to District level and a selection(s) from General User selected by the MSIS Primary. This access is granted by the district MSIS Primary or Secondary.

1.2.1 MSIS 2 Form and Oath of Confidentiality

MSIS forms are located on the MSIS website: visit our website at <u>www.mde.k12.ms.us</u>, District, MSIS, MSIS Resources, Security Documents, Districts and School User Only Section, MSIS 2 and Oath of Confidentiality. Select Federal Programs and under General, select General User and View Student Data. The district MSIS Primary or Secondary will create a MSIS account with the required access approved at the district level.

MSIS Blast is an email used to communicate with school districts regarding MSIS changes and updates. Please subscribe by visiting the MDE website, Districts, MSIS, MSIS Resources, and Subscribe to MSIS Blast. Complete the screen.

1.3 MSIS Information

Information that is displayed in MSIS regarding a student is submitted from the SAP at the school. The information is sent from the SAP to MSIS with the indicator(s) selected "Y" in the SAP.

Federal Programs:

Title I Indicator(s) LEP/ELL Homeless Migrant Immigrant Neglected/Delinquent

Getting Started

Accessing MSIS

Please visit the Mississippi Department of Education website: www.mde.k12.ms.us

Place the arrow on the District Tab – a black box will appear - scroll down and select MSIS. This will take you directly to the MSIS web page. On the left side of the page under the Applications click MSIS Log-on.

The login page will appear.

Logon 14141414		×
Username:		
Password:		
Database:		
	Cancel	

Please enter the **username**

Please enter the **password** (*Do not use capital letters or numbers when creating a password*) Please enter the **database: msis**

Upon logging in, this screen appears.

🖄 Mississippi Student Information Syste	em
🤯 Mississippi Student Information Sys	stem : Main Screen - Production - Enter Mode
Eile Interfaces Maintenance Module	les Beports Security Query Block Help
Mis	ssissippi Student Information System Main Screen
	Missispi Student Information System

NOTE: Do not open multiple MSIS screens at one time -known as **Stacking** - this will lock or slow down the computer or possibly disable functions on other screens.

Federal Programs Personnel

The federal programs director provides accurate information on salaried personnel to the MSIS Primary or designated MSIS personnel employee to input employees paid with title program funds into the SAP and MSIS.

2. Mississippi Student Information System [©] Mississisppi Student Information System - Main Screen - Production - Enter Mode Elle Interfaces Maintenance Mountes Reports Security Query Block Help	Federal Personnel
Eie interfaces Maintenance Baudent Stadent Saudent Saudent Saudent Saudent Saudent Calendar Career and Technical Special Education Eederal Programs Eederal Programs MAEP Sulary Schedule MAEP Sulary Schedule	 Federal Personnel Federal personnel must be marked appropriately in MSIS. a. Select only course code(s) in which staff is properly certified. If not a licensed staff, please select the proper course code for the duties performed. b. Select only the special program code assigned to the course code. Special program code is the number assigned to a course code for salaries of employees. Title 1 Special Program Code "1" Other Title special program code "9" c. Reserved Field Code (SW): Title 1 Schoolwide Use SW code in the Reserved field when a School-wide Program is approved for Title I funding and a course is being taught that will not allow a "1" for Title I funding. Never put both a "1" and "SW" in the same period.
	Never put both a "1" and "SW" in the same period.

USDoE requires the data reported to answer the following questions:

- Which subject area teachers and paraprofessionals are paid by what federal program?
- Are teachers and paraprofessionals paid by federal funds meeting the Highly Qualified requirement?

The data is being captured in a data warehouse, where the information will be available to the public, and increase transparency in government programs and spending.

Best practice recommends: Keep a copy of the personnel report for federal funded staff for unscheduled audits and future monitoring.

For a copy of the MSIS Personnel Manuals: visit the MSIS website, MSIS Resources, select Personnel and the Manuals are posted in blue.

NOTE: All district personnel must be entered in MSIS Personnel and approved **on or before September 30.**

Employee entries and edits are allowed **until December 9. MSIS Personnel CLOSED** December 10.

Course Work Area Codes Report

A Course Work Area Codes Report must be used in selecting the proper course codes for a federal program employment title. The report may be printed and/or saved to the desktop for future reference.

Enter MSIS, Reports, District, Course Work Area Codes

Note: Report appears in PDF. If the report does not appear – Turn off Pop-Up-Blocker or click Allow Pop ups from this site.

		2013-2014 Course / Work A	rea codes keport		1	MSIS
vember 4, 2013 nday, 02:54 PM					Page 1	of 208
	Course	Course	Endorsements	Carnegie	Special	CIP
	Course	Title	Endorsements	Carnegie	special	CIP
strict Of.	fice					
l Grades						
	801045	21ST CENTURY GRANT SITE COORDINATOR	486 - 489	000	0, 9	
		A licensed administrator who coordinates and				
	751001	supervises the 21st Century Grant program. ACCOUNTANT/BOOKKEEPER	NONE	000	0, 1, 9	
	/51001	Responsible for keeping an accurate account of	HONE		0, 1, 7	
		income and expenditures.				
	701001	ADULT EDUCATION TEACHER	Valid License	000	0, 1, 9	
		A person who teaches an adult education class				
	801041	during the regular school day. ASSISTANT COORDINATOR SPECIAL GRANTS	NONE	000	0, 9	
	511027	ASSISTANT DIRECTOR OF TRANSPORTATION	NONE	000	0, 9	
		ASSISTANT DIRECTOR PERSONNEL	NONE	000	0	
	511007	ASSISTANT DIRECTOR- CTE PROGRAMS	430, 480, 486,	000	0, 2	000112
		Assists the director in administration of	494		., -	
		vocational programs of the district.				
	511005	ASSISTANT DIRECTOR- FEDERAL PROGRAMS	486, 487, 487 &	000	0, 1, 9	000112
		Assists the director in administration of	488, 488, 489, 494			
	751031	federal programs. ASSISTANT DIRECTOR- FOOD SERVICE	NONE	000	0, 9	
	/51051	Assist the food service director in	1012		0, 5	
		implementing the food service program in the				
		district.				
	751039	ASSISTANT DORMITORY SUPERVISOR	NONE	000	0, 9	
		Assists the supervisor of dormitories in				
	131002	carrying out position responsibilities. ASSISTANT SPECIAL EDUCATION SUPERVISOR	202, 205, 206,	000	0, 9	
		Assists in the administration of the special	208, 210 - 213,			
		education program in the district.	215, 216, 218,			
			220 - 224, 451, 494			
			434			

* Added in 2013-2014

Description:

Current School year – The manual is updated every school year and the previous year manual is no longer available via MSIS. The report displays active course codes for the school year.

District Office – is the work area in the district in which the course is assigned in MSIS

Course – code attached to a job title at every level of the district

All Grades – identified grade level assigned to a course code. This may also indicate a particular area at the school level.

Course Title – job title with or without brief qualifications listed

Endorsements – a code of certification required to obtain particular employment.

Note: Various licensed positions require two or more endorsements to occupy the job title.

The & (and) symbol that separates the endorsement codes defines that the employee must be certified with both endorsements listed with the course code.

e.g. 486 & 488

Carnegie - The number of units assigned to a subject area course code. The units assigned are based on the subject area course being taught at a minimum of 9 weeks up to a full academic school year.

Special - the program code(s) from which the salary is paid for each course code.

CIP (Classification of Instructional Programs) – code developed by USDoE to track Career and Technical Education programs on a national level. This code is only used with CTE course codes.

Once federal personnel has been selected and entered in MSIS, request a copy of the **Accreditation Edit Report** from the MSIS Personnel designee assigned in the district. This report will indicate any errors that exist with federal personnel per course code.

Verifying Course Codes

Enter MSIS, Maintenance, Course Code

Scroll to find the desired course code or course name or click the flashlight to clear the screen. Enter the course code number and click the flashlight or tab to the right to enter the first three letters of the course name with the percent sign (%) and click the flashlight. The information will appear.

🛓 Mississipp	oi Student In	formation System					
🧟 Mississip	pi Student li	nformation System : Course (Codes - Production - Enter Mode				
ile Interfa	ces <u>M</u> ainte	nance Modules Reports	Security Query Block Help				
		∞⋑₽⊹Х					
Course L	ist 📜	Details Grades	Camegie Units Endorsements Site	e/Spec Prog			
			tudent Information System Course Codes				
			School Year 2014-2015 Course List]				
	Course	Title		Created	Last Modified	Inactive Date	
	511004	DIRECTOR/COORDI	NATOR- FEDERAL PROGRAMS	11/30/1999	09/16/2013		4
		_			<u> </u>	<u> </u>	
		_					
		_					
					<u> </u>	<u> </u>	
	<u> </u>	-					

After selecting a course code - **Click the Details Tab** – all other tabs appear in black

Each tab provides information about the selected course code

🕌 Mississippi Student Information System	
Mississippi Student Information System : Course Codes - Production - Enter Mode File Interfaces Maintenance Modules Reports Security Query Block Help	
Eine interiores Wanteriores Echnis Second Greih	
Course List Details Grades Carnegie Units Endorsements Site/Spec Prog	
Mississippi Student Information System Course Codes	
Course Title Effective School Year	
511004 DIRECTOR/COORDINATOR- FEDERAL PROGRAMS 1999	
Indicators Categories Memo Vocational Gifted	
Minimum Program Funding Selectable?	
Teaching Course?	
Science and Math School? N Minutes 1 490	
IHL Core? N Salary 17755 320000	
Advanced Placement?	
SEMI? N	
Non-Teaching Code Included With Teacher FTE?	
Include in FTE Calculation?	
Core Subject ? N	

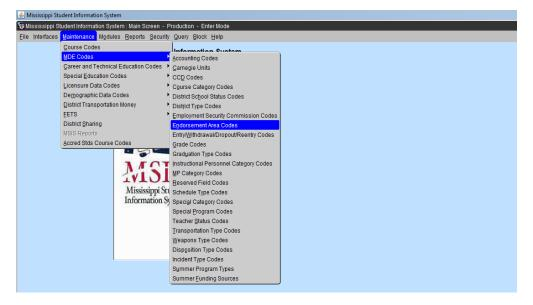
Each tab listed provides information pertaining to the selected course code. Please click each tab to view the information before assigning the course code to an employee. The **employee must be licensed** in the assigned endorsements selected on the endorsements screen. If an employee **is not licensed** in the endorsement(s) assigned to the course code, it will result in a error on the Accreditation Edit Report.

Any errors that exist on the report must be corrected **before** December 10 or it will result in a violation of an Accreditation Standard. The error(s) will be addressed via letter acknowledging the district error(s). If not corrected by the date assigned on the letter, the district is subject to a possible downgrade in its accreditation standards.

Please contact the Office of Accreditation for more information.

Verifying Endorsement Area Codes

Enter MSIS, Maintenance, MDE Codes, Endorsement Area Codes



The screen will appear with all endorsement area codes assigned by the Office of Educator Licensure.

🕌 N	Aississi	ppi Student Information System					
	_	ippi Student Information System : Maintain Endo		ode	•		
Eile	Inter	faces Maintenance Modules Reports Secu	rity Query Block Help				
	í.	◟▯▱▯◪◪+淋▫					
			ent Information System rsement Area Codes				
	Code	Area of Endorsement	Low Grade		High Grade	Inactive Date	
	000	None	PRE-KINDERGARTEN	•	TWELFTH GRADE	-	<u> </u>
	102	ART (K-12)	PRE-KINDERGARTEN	•	TWELFTH GRADE	•	
	104	BIBLE (7-12)	PRE-KINDERGARTEN	-	TWELFTH GRADE	•	
	105	BUSINESS EDUCATION (7-12)	SEVENTH GRADE	-	TWELFTH GRADE	•	
	106	ACCOUNTING (7-12)	SEVENTH GRADE	•	TWELFTH GRADE	•	
	107	SEC. PROCEDURES (7-12)	SEVENTH GRADE	•	TWELFTH GRADE	•	
	108	SHORTHAND (7-12)	SEVENTH GRADE	-	TWELFTH GRADE	•	
	109	SOC. BUS. SUBJ. (7-12)	SEVENTH GRADE	-	TWELFTH GRADE	•	
	110	TYPEWRITING (7-12)	SEVENTH GRADE	-	TWELFTH GRADE	•	
	111	COMPUTER APPLICATION (K-12)	KINDERGARTEN	•	TWELFTH GRADE	•	
	112	DANCE (K-12)	PRE-KINDERGARTEN	•	TWELFTH GRADE	•	
	113	COMPUTER EDUCATION (K-12)	PRE-KINDERGARTEN	-	TWELFTH GRADE	•	
	114	DRIVER EDUCATION (7-12)	SEVENTH GRADE	-	TWELFTH GRADE	-	
	115	ELE EDUC (K-9)	KINDERGARTEN	-	NINTH GRADE	-	
	116	ELE EDUC (PK-3)	PRE-KINDERGARTEN	•	THIRD GRADE	-	
	117	ELE EDUC (4-8)	FOURTH GRADE	-	EIGHTH GRADE	-	
	118	INSTRUCTIONAL TECHNOLOGY (K-1:	PRE-KINDERGARTEN	-	TWELFTH GRADE	-	
	119	ENGLISH (7-12)	FIFTH GRADE	-	TWELFTH GRADE		-

Course codes <u>may or may not</u> have endorsement area code assigned. The potential employee must have the proper endorsement codes listed on a <u>valid</u> MS issued educators license before obtaining employment in the district and/or school.

Detailed information about the endorsement area code is located in the course code section in MSIS.

Personnel Reports

RHMOOR	Œ					Deta		sonnel 13 -	Listing 2014	Report							MSIS
ay 29,	2014 7. 08:04 AM															Page	2 of 53
AST AME	FIRST NAME	м.І.	SSN		D 2 L A A M 2 S Y P V S S L 2 I O L G Y N E D	ANNUAL SALARY	M A O J I O O R O I	C E E R O I	COURSE	MHNDTNS	T U D E	GR RA AN DG EE LO HI	RI H NT C ES C	N U M B E R	S R P E S C R P V R G D	COUI DESCRI	
								C	ERTI	FICA	TE I	NFO	DRMAT	ION	r		
					NUMBER	CLA	.SS T	TYPE		AREAS	OF EN	DORSE	MENT		VALID FROM	VALID TO	DATE ISSUED
				WF 1100		xxxx	001	1	751010	480	0 5	52 12	000 001	0	FOOD SERVICE	DIRECTOR/SUP	ERVISOR
				BF 28 100		xxxx	001	1	751016	480	0 5	52 12	000 001	0	SECRETARY/CLI	ERICAL	
				WF 16 100		хххх	001	1	131001	330			000 001				
					178952		2	2 SS	851001	55 221	000		000 001				12/27/11
				BM 23 100		xxxx	001	1	751024	357			000 014				
				BF 41 100		xxxx	001	1	551021	480	0 5	52 12	000 001	1	SUPERVISOR- TITLE I		
					80070		3	AD		488	487	486	000	000	07/01/08	06/30/18	10/20/10
							з	ET		117	000	000	000	000	07/01/08	06/30/18	10/20/10
							3	SS		174	000	000	000	000	07/01/08	06/30/18	10/20/10
							3	ST		105	000		000	000	07/01/08	06/30/18	10/20/10
							3	SU		489	000	000	000	000	07/01/08	06/30/18	10/20/10
				WF 9 100		XXXX	001	1 2	132002 851001	200 55			000 001 000 001		LANGUAGE/SPEE INSTRUCTIONAL		
				BM 9100		xxxx	001	1	131010	371	2 (52 02	000 001	9	PHYSICAL THE	RAPIST	
				WF 6 100		XXXX	001	1 2	851001 132204	55 150			000 001 000 001		INSTRUCTIONAL PLANNING TIME SPECIAL EDUCATION TUTORIAL /STUDY		
								3	132001	150	16 (52 64	000 001	0	SKILLS - SEC EARLY INTERVI		
				WF 7 100		xxxx	001	1	131011	100	8 (52 05	000 001	9	OCCUPATIONAL	THERAPIST	
				WF 2 100		XXXX	001	1	751044 751021	480			000 001		OTHER BUSINES AS SPONSOR- CHEF		

Enter MSIS, Reports, Personnel Data, Detailed Personel Listing

This report provides limited details of the employees in the district.

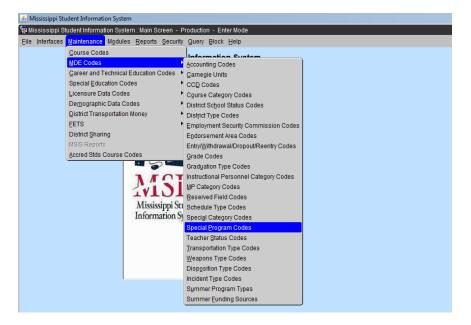
MSIS, Reports, Personnel Data, General Schedule Listing

GENERA		irst	мі	Last					SSN		
Name									hone		
							_		-		
Address							Race	Black o	r African		
									B	irthdate	
								Sex Fe	emale	Ethnicity	N
								Ti	itle I Bil:	ingual _	N (Y/N)
Contra	act Empl	oyee	PERS	Check _			ter Hours		Major Sc	hool03	00-008
Years	of	Distri	Let	Davs		Teache	r Ar	nual	User		loyee
Experi		Time		Employee	1	Salary	r Sa	lary	Defined	1 st;	atus
19		100		187		xxxx		xxx		Acti	VO
				10,						ACCI	V0
SCHEDUL	E										
Term/	Period	Course		Sch	Gra	des		Carnegie	Special	Schedule	
Sem	Number	Code	Minutes	Num	Low	High	Students	Units	Program	Type	Reserved
S1	1	801008	9	008	07	12	0	000	0	NM	
S1	1	230110	55	008	10	10	17	010	0	NM	
S1	2	230110	55	008	10	10	10	010	0	NM	
S1	3	230180	55	008	11	12	7	105	0	NM	
Sl	4	230110	55	008	10	10	18	010	0	NM	
S1	5	851001	55	008	07	12	0	000	0	NM	
S1	6	230110	55	008	10	10	13	010	0	NM	
S1	7	230110 230180	55	008	10	12	18	010 205	0	NM	
S2	3	230180	55	008	10	12	8	205	0	NM	
Period							I				11
Number	Cours	se Descri	iption						*1	ocation	
1	HOME	ROOM									
1		ENGLISH									
2		ENGLISH									
3			ATEGIES GR	ADES 9-	12						
4		ENGLISH	II DIANNING	TTMP							
6		ENGLISH		- TIME							
7		ENGLISH									
3			ATEGIES GR	ADES 9-	12						
	CHING S	SALARIES							-		Expiration
Course Code							Nat Salary Cer	ional Boa		e Date	Date
801008	HOM	Descr	iption				xxxx	ciricate	# 1550	e Date	
001008	HOM	BROOM					~~~~				T
L									I		

This report provides accurate detailing of an employee. It displays location (school number), term and period, minutes, course codes assigned to the employee, grade level, number of students along with Carnegie unit(class credits) and special program code (salary payment). It also lists other course codes that are non-teaching codes assigned to the employee.

Special Program Codes

Enter MSIS, Maintenance, MDE Codes, Special Program Codes



The special program codes are used to determine the salary payment method for a course code assigned to personnel employed at the district and school level.

🛃 Mississippi Student Information S	lystem										
🙀 Mississippi Student Information	g Mississippi Student Information System : Maintain Special Program Codes - Production - Enter Node										
ille Interfaces Maintenance Modules Reports Security Query Block Help											
'	Mississippi Student Information S Maintain Special Program Cod										
Code	e Description	Inactive Date									
0	No special funds, Regular Min Prog										
1	Title I funds										
2	CTE funds										
3	Title III funds										
4	Title II funds										
5	Special Services funds										
6	Gifted Education funds										
9	Other Special funds										

Special Program Codes (cont'd)

Title I Funds (1) are used to pay the salaries of teachers and paraprofessionals <u>must</u> be used primarily for direct instructional services for students. Teachers and/or assistants (paraprofessionals) should be appropriate designated according to subject areas (reading /writing/math, ESL–Language Instruction Program, etc.) with specific position titles listed. Ensure that Title I staff provide direct, but supplemental, instructional services for students. Staff should only appear for academic areas, not physical education. However, a parent liaison or parent coordinator may be funded.

Title II Funds (4) are used to pay the salaries of highly qualified teachers for the purpose of reducing class size. In addition, as reasonable and necessary, Title II, Part A funds may be used to pay for substitute teachers if, and only if, (a) those regular classroom teachers they are replacing were hired with Title II, Part A funds to reduce class size, or (b) the teachers are participating in Title II-funded "programs and activities that are designed to improve the quality of the teacher force, such as...innovative professional development programs..." [Section 2123(a)(5)(A)]. LEA's also must ensure that the hiring of these substitutes supplements, and does not supplant, the use of local and State funds they would otherwise be spending for such substitutes.

Title III Funds (3) are used: (1) To pay the salaries of before and after school tutors and academic assistance. **(2)** To employ bilingual/ESL coaches whose role is to acquire scientific-based research practices, provide professional development, mentor and coach teachers who are working directly with ELLs. The funds can be used to provide stipends to teachers to assist them in completing and obtaining bilingual/ESL endorsements. Support for personnel, including paraprofessionals who have been specifically trained, or are being trained, to provide services to immigrant children and youth. Title III funds may NOT be used to pick up a cost that was previously funded by general funds **and may NOT supplant** any other federal, state or local expenses.

Other Special Funds (9) are used to pay salaries: Please refer to the specific federal programs (i.e., special education, 21st Century, etc.) guidelines to ensure that funding of teachers and paraprofessionals is an allowable expense.

School Indicators

<u>ALL SCHOOLS</u> must be properly identified before the submission of Month 1 Monthly Student Data (MSD) file on or before <u>September 30</u>.

Enter MSIS, Modules, District/School, School Demographics

The currently employed school district will appear in a box in the District tab. **STOP** – if this box is blank or the information of a previous employed district appears. Contact the district MSIS Primary immediately.

Under the **School** tab, select a school in the district. Click the **Demographics** tab.

🖄 Mississippi Student Inform			
🙀 Mississippi Student Infor	mation Sys	tem : School Demographic Data - Production - Enter Mode	
Eile Interfaces Maintenar	ice Modul	es Reports Security Query Block Help	
	5		
District Sch	nool 🚺	Demographics Grades Provisional Indicator Grades History	
	Mis	ssissippi Student Information System School Demographic Data	
	Number	Name	
	002	Federal Programs Elementary School	
When the sc	reen	appears, at the bottom of the screen, select Indicators tab.	
Mississippi Student Information Syst		TPP	
<u> </u>		Demographic Data - Production - Enter Mode	
Eile Interfaces Maintenance Modu			
District School	Demographic		
Mi		tudent Information System ol Demographic Data	
		[Schools]	

[Schools]
District Name NCES
School 008 Name NCES
Short Name
Status
Street Address Mailing Address Phone Principal MSIS Contact Indicators
Vocational Location Code VC Schedule Type 7 Periods - Normal Military School Start Time 07:50
Schoolwide Title I ? N Targeted Title I ? N Military School End Time 15:15
Charter School ? N Y Magnet School ? N Y Title I SW Migrant ? N Y

School Indicators are **Title I Schoolwide**, **Title I Targeted** and **Title I SW Migrant** (must be "N"). Whichever applies to the school selected it must display a "Y" or "N" in the box.

Note: Both boxes <u>must not</u> display a "Y".

Click **SAVE** - green diskette

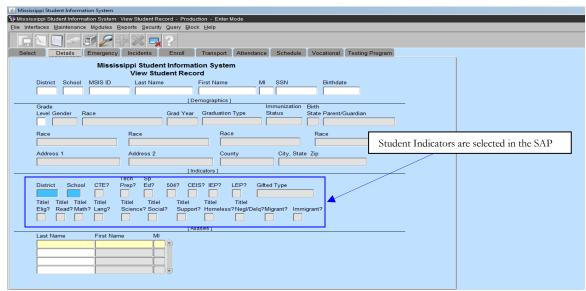
Exit the screen – click **FILE**, Exit

Student Indicators

<u>ALL STUDENTS</u> must be properly identified in the SAP before the submission of Month 1, Monthly Student Data (MSD) file on or before <u>September 30</u>.

Enter MSIS, Student, View Student Data

Student indicators are selected with a "Y" or "N" in the SAP. This is displayed in the View Student Data screen, Details tab.



Please refer to the **previous school year roster** of students identified and reported in a particular federal program.

New students that qualify begin with the student indicator in the SAP changed to **"Y" BEFORE** the submission of monthly student data that is submitted at the school level and approved by the district. The students will populate into the federal program screens and on reports **AFTER** the submission and approval of monthly student data to MSIS from the district.

If a student <u>no longer qualifies</u> for the program, print and provide a copy of the roster with each student identified to the school in which the student is enrolled and request to change the indicator to "N" in the SAP. This must be done **BEFORE** the submission of all monthly student data files at the school level and approved at the district level.

Once the indicator has been set to "N" the student screen will display the selection. When a student has been identified for a particular reason such as withdrawn, misidentified or a dropout, the student will not be counted for the entire month of the data submission. You **<u>cannot remove</u>** a student from the screen or the report.

Note: Schoolwide – all students enrolled receive Title I services. Targeted Assistance refers to particular students receiving the required services as identified according to the targeted assistance definition.

Please refer to the definition of Targeted Assistance schools in the glossary to properly identify the students that qualify for the services.

Student Indicator Report Enter MSIS, Reports, Student Data, Holding Area, Student Indicators

Check an indicator or all indicators

Note: A student can have more than one indicator selected to "**Y**", if they qualify for the services. *e.g.* A student can be an Immigrant, SPED, Homeless and LEP.

🛃 Mississippi Student Information System	
Mississippi Student Information System : Report Selection Criteria Screen - Prod	luction - Enter Mode
Eile Interfaces Maintenance Modules Reports Security Query Block Help	
▋▋▎▋▎▌▌▖▋▖▖▖▖▖▖▖▖▖▖▖▖▖▖▖▖▖▖▖▖▖▖▖▖▖▖▖▖▖▖	
Mississippi Student Information Sys Report Selection Criteria Screen	
Student Indicators	
District Name School Name	me
4821 AMORY SCHOOL DIST AII	Schools
All Districts All Schools	
MSIS ID Last Name First Name	e Mi
Reporting Period School Year 09 • 2014-2015 • Start Month End Month • •	
🗾 👻 🖉 Display User Name	Gifted Type Indicator
Start Year End Year Display Employee SSN Display Employee Salary	└Vocationa Indicator └─ Titleiread Indicator └─ Technical Program Indicator └─ Titleinath Indicator └─ Titleinath Indicator
School Type	LE Indicator
O Regular O Vocational O SPED	IE Indicator Migrant Indicator
District Record Type	Immigrant Indicator
	CEIS Indicator
	504 Indicator

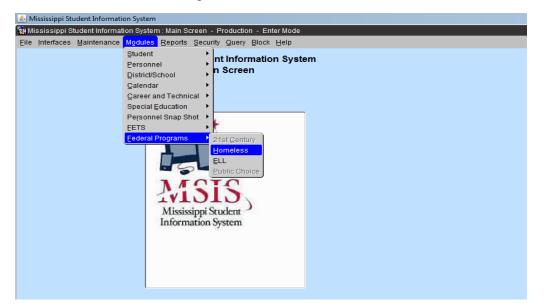
Click Run Report

Note: If a school in the district has been identified as Title I Schoolwide the number of students produced on this report is the total submitted to MSIS from the SAP at the school level. This report is created <u>after</u> the district has approved the MSD file submission. This report gives the total number of students enrolled and reported on a monthly basis. This **IS** extremely important for Month 1.

Note: Report appears in PDF. If the report does not appear – Turn off Pop-Up-Blocker or Allow Pop-ups from this site.

Homeless

Select Modules, Federal Programs, Homeless



A Homeless Student is a student: who lack a fixed, regular, and adequate nighttime residence.

- a. Children and youth who are sharing the housing of other persons due to loss of housing, economic hardship, or a similar reason; are living in motels, hotels, trailer parks, or camping grounds due to the lack of alternative adequate accommodations; are living in emergency or transitional shelters; are abandoned in hospitals; or are awaiting foster care placement;
- b. Children and youth who have a primary nighttime *residence* that is a public or private place not designed for or ordinarily used as a regular sleeping accommodation for human beings;
- c. Children and youth who are living in cars, parks, public spaces, abandoned buildings, substandard housing, bus or train stations, or similar settings; and
- d. Migratory children (as defined in section 1309 of the Elementary and Secondary Education Act of 1965, as amended) who qualify as homeless because they are living in circumstances described in this definition.

The permitted values to be selected in MSIS for primary nighttime resident are:

Shelters, transitional housing, awaiting foster care

Doubled–Up means sharing the housing of other persons due to economic hardship, loss of housing or other reasons (such as domestic violence)

Unsheltered includes cars, parks, campgrounds, temporary trailers including FEMA trailers, or abandoned buildings

HM - Hotels/motels

Unaccompanied youth includes a youth not in the physical custody of a parent or guardian.

Definition of Homeless

The following definition, as provided, in the McKinney-Vento Homeless Assistance Act, must be used by the LEAs when determining the homeless status of a student. The term "homeless" includes children and youth who experience any of the following:

Sharing the housing of other persons due to loss of housing, economic hardship, or a similar reason. If economic hardship, such as an accident or illness, loss of employment, loss of public benefits, or condition of poverty, forces a family or youth to share the housing of others temporarily, the children and youth are eligible for McKinney-Vento services. Along-term, cooperative living arrangement among families or friends that is fixed, regular and adequate should not be considered a homeless situation, even if the parties are living together to save money.

Living in a motel, hotel, trailer park, or camping ground due to the lack of alternative adequate accommodations. Motels, hotels, and camping grounds will almost always be homeless situations, as they are rarely fixed, regular, and adequate residences. Asking questions about the condition and size of the trailer, the number of people living there, the intended length of stay, and whether the family or youth has an adequate alternative will help determine if the student is eligible for McKinney-Vento services.

Living in an emergency or transitional shelter. Emergency or transitional shelters of all kinds, including youth shelters, domestic violence shelters, family shelters, transitional living programs, and supportive housing programs are homeless situations.

Abandoned in hospitals. A child or youth abandoned in the hospital is eligible for McKinney-Vento services.

Awaiting foster care placement. Children and youth awaiting foster care placement are considered homeless and therefore, are eligible for McKinney-Vento services; children who are already in foster care are not considered homeless.

Living in a public or private place not designed for or ordinarily used as a regular sleeping accommodation for human beings. An example of a place that meets these criteria is a public restroom.

Living in a car, park, public space, abandoned building, substandard housing, bus or train station, or similar setting. In evaluation whether housing is "substandard," consider that substandard means "deviating from or falling short of a standard or norm" or "of a quality lower than that prescribed by law." Determining if housing is substandard requires comparing the housing with community norms and the law.

Classified as migratory children who qualify as homeless for the purpose of this subtitle because the children are living in circumstances described above. While migrant students are not categorically eligible for McKinney-Vento services, migrant students living in a primary nighttime residence that is not fixed, regular, and adequate are eligible.

Select Modules, Federal Programs, Homeless

The school district in which you are currently employed will appear in a box in the District tab. **STOP** – if this box is blank or the information of a previous employed district appears, contact the district MSIS Primary immediately.

	nformation System : Homeless Students			
Eile Interfaces Mainte	mance Modules Reports Security Qu	ery Block Help		
	I 2 - X 3			
Districts	Contact Information Schools	Homeless Services Provided	Homeless Barriers	
	Mississippi Student Ir Homeless S			School district number and name identifier
District				
201	MS DEPARTMENT OF EDUCAT	ON SCHOOL DISTRICT		
][
	<u> </u>			
	1			
	1			
	1			
	1			
][

Contact Information Tab

Please complete all sections of this screen. Click SAVE -

ississippi Student Informat Interfaces Maintenance	Modules Reports Sec	tudents - Production - Enter Query Mode unity Query Block Help		
		unity Query Block Help		
i N 🛛 🖉 🕯				
		* 7		
Districts Contac	t Information Scl	hools Homeless Services Provided Homeless Barrier	s	
		lent Information System less Students		
	District Name			
		[Select School Year]		_
		School Year	Verify school year	
		2014-2015	venity school year	
		[Enter Contact Information]		-
_	st Name	Last Name		
Federal Program	st Name	Last Name		
Director Information				
Position / Title				
Telephone Number				
E-Mail Address	· · · · · · · · · · · · · · · · · · ·			
E-Mail Address [
Firs Homeless Liaison	t Name	Last Name		
Information				
Telephone Number				
E-Mail Address				

School Tab

This tab displays all schools in the district. The yellow highlight indicates the school being selected.

🙀 Mississippi Student Information System : Homeless Students -	
Eile Interfaces Maintenance Modules Reports Security Que	ny Block Help
Districts Contact Information Schools	Homeless Services Provided Homeless Barriers
Mississippi Student Inf Homeless St	ormation System Judents
District Name	School
	2014-2015
[District To	tal Monthly Counts]
M1 M2 M3 M4 M5 M6	
[Sele	ct School]
02 Federal Programs Elementary	School

District Total Monthly Counts - are the number of students identified monthly in the SAP in the entire district as Homeless. Each qualifying student Homeless indicator in the SAP must be checked "Y" in the SAP.

The student counts are sent to MSIS from the SAP <u>after</u> the approval of the district MSD file has been submitted to MDE.

The data sent from the SAP produces a student roster that populates each student's information on the Homeless Services Provided and Homeless Barriers tab.

Homeless Services Tab

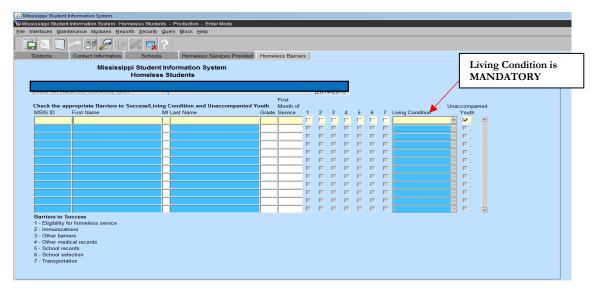
The indicator in the SAP is selected as "Y" and the student's information populates on this screen **<u>AFTER</u>** the district has approved the MSD file sent to MDE.

·			s it pertains to ti	le braacht.										
🚣 Mis	sissippi Student l	Information System												
🧟 Miss	sissippi Student	Information System : Home	eless Students - Production - Enter Mode											
Eile II	nterfaces Main	tenance Modules Beport	ts Security Query Block Help											
			× 🗖 ?						_					
	Districts	Contact Information	Schools Homeless Services F	Provided Homeless Barrie	s					First	Mon	th of §	Service is	\$
			i Student Information System Homeless Students						1	he re	porti	ng mo	nth is wh nitted to	nich
	District		School		School Yea	-				MSIS				
				First							•			
	Check the ap MSIS ID	propriate services prov First Name	rided: MI Last Name	Month of Grade Service	123	5	678	9 10	11	12 13	14 15	16 17		
	2 - Assistance	g needs related to domest with participation in scho er-school, mentoring, sun	ool programs	10 - Obtaining o 11 - Parent edu	or transferring rec cation related to r medical, dental	ights and	resources for c	hildren						
	4 - Clothing to	meet a school requireme	ent		other programs a			-						
		on between schools and a	gencies	14 - School sup										
	6 - Counseling 7 - Eady child	hood programs		15 - Staff profes 16 - Transporta	ssional developm	ent and av	wareness							
	8 - Emergency	y assisance related to sch	hool attendance		other instructiona	l support								
	9 - Expedited	evaluations												

Select a service as it pertains to the student. Click SAVE -

Homeless Barrier Tab

MANDATORY - All students must have a Living Condition selected – if they qualify as Homeless. A student can deny services but qualify as Homeless due to living conditions. If a student has been **misidentified** – make <u>no selections</u> next to their name.



Please view **MONTHLY** to update student services if any changes have occurred or make the proper

selections for new students that have been added from the SAP. Click SAVE - Exit the screen – click **FILE then Exit**

Homeless Report #1

Enter MSIS, Reports, Federal Programs, Homeless

🍰 Mississippi Student Info	rmation System						
🦉 Mississippi Student Info	ormation System	n: Main Screen - Production - Enter Mo	ode				
Eile Interfaces Maintena	ance M <u>o</u> dules	Reports Security Query Block Help					
Eile Interfaces Maintena	ance Modules Missi	Free Lunch Eligibility))))))))))	21st Çentury	ervices Provided arriers		

View the district and then select a school or check All Schools - click OK

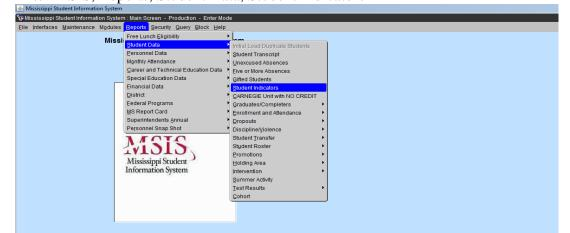
🖆 Mississippi Student Information System	
🙀 Mississippi Student Information System : Report Selection Criteria Screen - Produc	tion - Enter Mode
Eile Interfaces Maintenance Modules Reports Security Query Block Help	
Mississippi Student Information Syste Report Selection Criteria Screen	em
Homeless Services Provided	
District Name School Name	8
0300 AMITE CO SCHOOL DIST All S	Schools
All Districts CAll Schools	
MSIS ID Last Name First Name	MI
Reporting Period School Year	
Start Month End Month The Poisplay User Name Start Year Display Employee SSN Display Employee Salary School Type CRegular Ovocational SPED District Record Type CR CS CN	Gifted Type Indicator Titleielig Indicator Vocationa Indicator Titleiread Indicator Technical Program Indicator Titleilang Indicator Special Ed Indicator Titleinant Indicator LE Indicator Titleinant Indicator Ite Indicator Titleinant Indicator Ite Indicator Titleinant Indicator Ite Indicator Titleisocial Indicator Inmigrant Indicator Titleiscience Indicator CEIS Indicator Titleiscience Indicator 504 Indicator Pathway Indicator

OR –select All Schools to receive a report of all Homeless students in a selected school or the district

The report will produce **ONLY** if a selection is made on the MSIS, Homeless Services and Barriers screen with a living condition next to a student's name. If no selection is made on the MSIS screens, the report will appear blank.

Note: Report appears in PDF. If the report does not appear – Turn off Pop-Up-Blocker

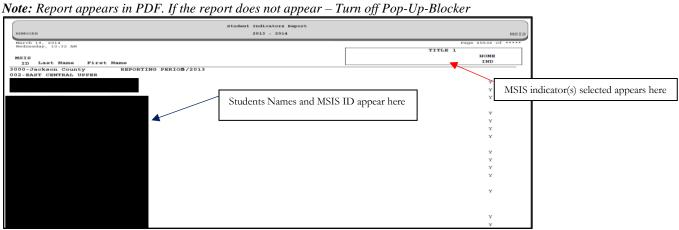
Homeless Report #2 Enter MSIS, Reports, Student Data, Student Indicators



Select a school or check All Schools, check the TitleIhome indicator

Mississippi student information system			
🙀 Mississippi Student Information System : Report Selection Criteria Screen - Producti	on - Enter Mode		i de la companya de l
Eile Interfaces Maintenance Modules Reports Security Query Block Help			
Mississippi Student Information System Report Selection Criteria Screen	m Run Repor	rt	
Student Indicators			
District Name School Name			
E All Districts R All Schools			
MSIS ID Last Name First Name	MI		
Reporting Period School Year 09 2014-2015			
Start Month End Month Display User Name	Gifted Type Indicator	Titleielig Indicator	
Start Year End Year Display Oser Name Display Employee SSN Display Employee Salary	Vocationa Indicator	Titleiread Indicator Titleilang Indicator Titleilang Indicator	
School Type		Titleihome Indicator	
ORegular OVocational OSPED	Migrant Indicator	Titleisocial Indicator	
District Record Type	CEIS Indicator	Titleisupport Indicator	
	- 504 Indicator	r au way muicatol	

Reporting Period is MSD file month. The month can be changed to a previous reporting month and the school year can be changed to a previous school year. **Run Report**



Note: Reset the Homeless student indicator to "N" in the SAP after Month 9 data district submission is complete.

Residency Verification Form (SAMPLE)

SAMPLE RESIDENCY INFORMATION FORM		School Year 2	.0/20		
This questionnaire is in compliance with the McKinne help determine if the student meets eligibility requir		• ·			
Student Name		🛛 Male	🗆 Female		
School	Phone /Phone #2	2			
Age Grade D.O.B/ /	_ SS#(last 4 digits)		_		
Address		City			
Zip Code Is this address Tempo	orary or Permanent? (cir	cle one) Permanent	Temporary		
 Please choose which of the following situations the s House or apartment with parent or guardian Car, or campsite, park, temp trailer, streets/bridg Shelter or other temporary housing With friends or family members (other than or in 	ges, abandoned buildin	☐ Motel or Hotel gs.			
If you are living in shared housing, please check all Loss of housing Temporarily waiting for house or apartment Living with boyfriend/girlfriend Other (Please explain)	 Economic situation and/or Loss of Employment Provide care for a family member Parent/Guardian is deployed 				
Are you a student under the age of 18 and living a	part from your parents		Yes No		
Residency a Students without fixed, regular, and adequate living	n d Educational Rights g situations have the fol	lowing rights:			

- Immediate enrollment in the school they last attended or the local school where they are currently staying even if they do not have all of the documents normally required at the time of enrollment without fear of being separated or treated differently due to their housing situations;
- 2) Transportation to the school of origin for the regular school day;
- 3) Access to free meals, Title I and other educational programs, and transportation to extra-curricular activities to the same extent that it is offered to other students.

Any questions about these rights can be directed to the district McKinney-Vento Liaison or the State Coordinator at MS Department of Education at 601-359-3499.

By signing below, I acknowledge that I have received and understand the above rights.

Printed Name and Signature of Parent/Guardian/Unaccompanied Youth

Date

	District/School	Use Only – Di	strict Homeless	: Liaison de	etermination of	the above cl	ircumstances:
Homeless	Yes	No	Unad	ccompanie	ed Youth	_Yes	_No
Living Condit	ion (<i>circle one</i>)	Doubled-Up	Hotel/Motel	Shelter	Unsheltered	Date:	//

Printed Name and Signature of McKinney-Vento Liaison

Date

Limited English Proficient/English Language Learner

Enter MSIS, Modules, Federal Programs, ELL

🛓 Mississippi Student Information System								
💱 Mississippi Student Information System : Main Screen - Production - Enter Mode								
ile Interfaces Maintenance Madules Reports Security Query Block Help								
pre vendes gamminke gebre gebre gebre gebre gebre Personnel Qistrd Stool Qistrd Sto								

Title III, Part A

A Limited English Proficient/English Language Learner is one:

- who is ages 3 through 21;
- who is enrolled or preparing to enroll in an elementary school or secondary school;
- who was not born in the United States or whose native language is a language other than English;
- who is a Native American or Alaska Native, or a native resident of the outlying areas; and
- who comes from an environment where a language other than English has had a significant impact on the individual's level of English language proficiency; or
- who is migratory, whose native language is a language other than English, and
- who comes from an environment where a language other than English is dominant; and whose difficulties in speaking, reading, writing, or understanding the English language may be sufficient to deny the individual - the ability to meet the State's proficient level of achievement on State assessments described in *Section 1111(b)(3)*; with the ability to successfully achieve in classrooms where the language of instruction is English; or the opportunity to participate fully in society.

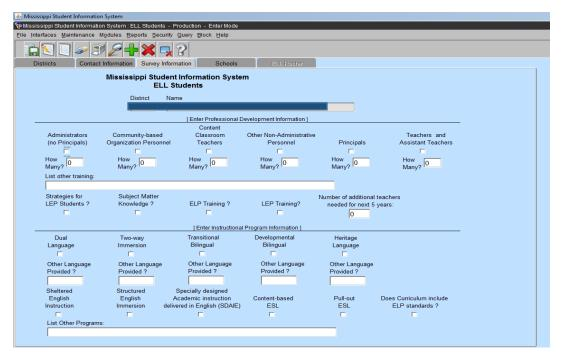
Contact Information Tab

Please complete all information on this screen. Click SAVE -

🖆 Mississippi Student Information System
Hississippi Student Information System : ELL Students - Production - Enter Mode
Eile Interfaces Maintenance Madules Beports Security Query Block Help
Districts Contact Information Survey Information Schools ELL Roster
Mississippi Student Information System
FLL Students
Select School Year District Name
2014-2015
[Enter Coordinator Information]
First Name Last Name
Federal Coordinator
Telephane Number
E-Mail Address
First Name Last Name
ELL Coordinator
Telephone Number
E-Mail Address
[Enter Consortium Information]
Consortium N 🍸 Fiscal Agent N 🍸 Participant N 🍸

Survey Information Screen

Please complete all sections of this screen as it applies to the district. Click SAVE -



School Tab - Please select a school in the district

🍝 Mississippi Student	t Informat	tion System							
a Mississippi Student Information System : ELL Students - Production - Enter Query Mode									
Elle Interfaces Maintenance Modules Beports Security Query Block Help									
Districts Contact Information Survey Information Schools ELL Roster									
		Mississippi Student Information System ELL Students							
Di	strict	Name		School Year					
				2014-2015					
		[Select School]							
	02	Federal Program Limited English School							
			÷						
			÷						

ELL Roster Tab

The screen will display students that have been identified in the SAP with a "Y" as LE and were submitted in the monthly student data for the district. The students will appear on the screen **AFTER** the district data was approved for the reporting month.

Each area next to the students name <u>must be completed</u> by the Federal Program Director and properly updated as needed. Please view this screen for any new students and make the selections. **MONTHLY**. Click **SAVE** -

Stricts Contact Inform	ation Survey Informa	tion Schools	ELL Roster	
Mis	sissippi Student I ELL Stu	nformation System idents		
District		School		School Year
				2015-2016
		[Enter the Student Dem	nographics 1	
		First		Include for:
sstudentid Firstname	MI Lastname	Month Grade of Service La	anguage Status	Year English Math
				V VNO VNO VA
				A A A A A A A A A A A A A A A A A A A
				Y Y Y Y

Note: You **<u>cannot remove</u>** a student from this screen. If student has been misidentified immediately contact the school in which the student is enrolled and change the LE indicator to "N". Please leave all areas next to the students name blank on this screen. This will indicate a misidentification and the student will not be reported as LEP/ELL.

First Month of Service

The reporting month of the school year in which the data was submitted to MSIS.

Language

The native language at birth or most commonly spoken in the home. **If a language spoken is not in the drop down list, please select the standard language of the home country.** MDE uses the ISO 639.2 Language Code List from the Library of Congress.

Service Status

Monitored – An ELL student who was receiving services but has <u>officially</u> exited the program based upon the exit criteria in the ELL Guidelines.

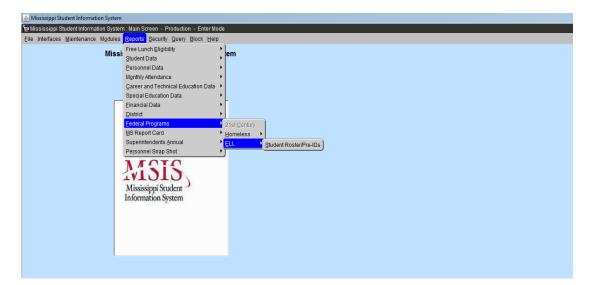
Served - A student that has indicated that English is a Second Language on the Home Language Survey.

<u>Years</u> – Years served in the district as LEP identified only. If student has been identified as Monitored - **Select 1 or 2 years**, *ONLY*.

<u>Include for English and/or Math</u> – "Y" if the student state test scores will be included in the Accountability calculations for the district. "N" if the students state test scores will be **NOT** included in the Accountability calculations for the district. "N" is selected for Kindergarten and first time test takers (Tier A). Recently arrived students are LEP identified who have attended schools in the United States (not including Puerto Rico) for **less than 12 months**. Any EL student whose scores are excluded will have his/her score invalidated in the Accountability calculations. Therefore, the score **will NOT be used** the following year as a baseline for any growth calculations. **ELL's are not exempt from state testing.**

Limited English Proficient/English Language Learner - Report #1

Enter MSIS, Reports, Federal Program, ELL, Student Roster/Pre-IDS



🕌 Mississippi Student Information System							
🙀 Mississippi Student Information System : Report Selection Criteria S	creen - Production - Enter Mode						
le Interfaces Maintenance Mydules Reports Security Query Block Help							
	Ī						
Mississippi Student I <mark>Run R</mark> Report Selection Crite							
ELL Student Roster / Pre-IDs							
District Name S	School Name						
4821 AMORY SCHOOL DIST	All Schools						
All Districts I All Schools							
MSIS ID Last Name	First Name MI						
Reporting Period School Year 2014-2015							
Start Month End Month							
🔽 🔽 🐨 Display User I		Titleielig Indicator					
Start Year End Year Display Emplo		Titleiread Indicator					
- Display Emplo	Special Ed Indicator						
School Type	LE Indicator	Titleihome Indicator					
ORegular OVocational OSPED	IE Indicator Migrant Indicator	Titleinegdel Indicator Titleisocial Indicator					
District Record Type	Immigrant Indicator	Titleiscience Indicator					
	CEIS Indicator	Titleisupport Indicator					
OP OS ON	504 Indicator	Pathway Indicator					

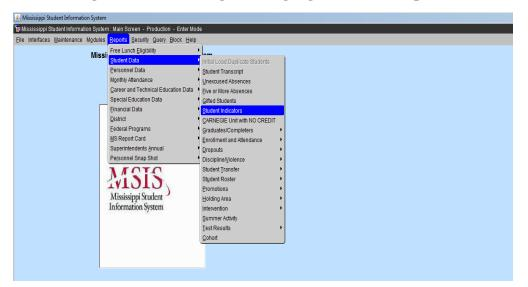
Run Report

Note: Report appears in PDF. If the report does not appear – Turn off Pop-Up-Blocker

Service Service Service Status English Mat 1 08 SPANISH SERVED 9 Y Y 1 06 SPANISH SERVED 2 Y Y 2 08 SPANISH MONITORED 8 Y Y 1 06 SPANISH MONITORED 2 Y Y 1 06 SPANISH SERVED 6 Y Y 2 06 SPANISH SERVED 8 Y Y	HMOORE tay 4, 2016 Wednesday, 02:57 F	PM		2015	- 2016					Page 6 of
SIS ID Student Name Month Service Grade Service Language Status Service Status Year Tier Inclue English Inclue Math I 08 SPANISH SERVED 9 Y Y 1 06 SPANISH SERVED 2 Y Y 1 06 SPANISH MONITORED 8 Y Y 1 06 SPANISH MONITORED 2 Y Y 1 06 SPANISH SERVED 6 Y Y 2 06 SPANISH SERVED 6 Y Y			Ξ	ELL Co	ordinator:					
106SPANISHSERVED2YY208SPANISHMONITORED8YY107108SPANISHMONITORED2YY108SPANISHMONITORED2YY108SPANISHMONITORED2YY1061YY206SPANISHSERVED6YY206SPANISHSERVED8YY	SIS ID	Student Name	Month	Grade	Language		Year	Tier		Include Math
208SPANISHMONITORED8YY107YY106SPANISHMONITORED2YY106YY206SPANISHSERVED6YY206SPANISHSERVED8YY			1	08	SPANISH	SERVED	9		Y	Y
107106SPANISHMONITORED2YY108SPANISHMONITORED2YY106Y206SPANISHSERVED6YY206SPANISHSERVED8YY			1	06			2		Y	
106SPANISHMONITORED2YY108SPANISHMONITORED2YY106 </td <td></td> <td></td> <td>2</td> <td>08</td> <td>SPANISH</td> <td>MONITORED</td> <td>8</td> <td></td> <td>Y</td> <td>Y</td>			2	08	SPANISH	MONITORED	8		Y	Y
1 08 SPANISH MONITORED 2 Y Y 1 06 Y Y Y 2 06 SPANISH SERVED 6 Y Y 2 06 SPANISH SERVED 8 Y Y			1	07						
1 06 2 06 SPANISH SERVED 6 Y Y 2 06 SPANISH SERVED 8 Y Y			1	06	SPANISH	MONITORED	2		Y	Y
2 06 SPANISH SERVED 6 Y Y 2 06 SPANISH SERVED 8 Y Y			1	08	SPANISH	MONITORED	2		Y	Y
2 06 SPANISH SERVED 8 Y Y			1	06						
			2	06	SPANISH	SERVED	6		Y	Y
1 OC CRANICU CERVER O V V			2	06	SPANISH	SERVED	8		Y	Y
I UG SPANISK SEKVED Z I I			1	06	SPANISH	SERVED	2		Y	Y

The students will appear on the report that have the indicator set as "Y" in the SAP. This is submitted in the monthly student data for the district. The report will produce **ONLY** if a selection is made on the MSIS, ELL Roster screen next to a student's name. If no selection is made on the MSIS, ELL Roster screen, the report will appear blank.

Once the schools have submitted the MSD file and received a Success from MDE and the district approves the data, all students must be verified in MSIS **<u>BEFORE</u>** the next reporting period begins.



Limited English Proficient/English Language Learner - Report #2

MSIS, Reports, Student Data, Student Indicators, select the LE Indicator, Run Report

Mississippi Student Information System								
a Mississippi Student Information System . Report Selection Criteria Screen - Production - Enter Mode								
Eile Interfaces Maintenance Modules Reports Security Query Block Help								
Mississippi Student Ir <mark>Run Report)</mark> System Report Selection Criteria Screen								
Student Indicators								
District Name School Name								
All Districts PAII Schools								
MSIS ID Last Name First Name	M							
Reporting Period School Year								
09 2014-2015								
Start Month End Month		_						
E Diselay Employee CON	Gifted Type Indicator	Titleielig Indicator						
	Technical Program Indicator							
Special Ed Indicator								
School Type	LE Indicator	Titleihome Indicator						
O Regular O Vocational O SPED	Migrant Indicator	Titleisocial Indicator						
District Record Type	Immigrant Indicator	Titleiscience Indicator						
OP OS ON	CEIS Indicator 504 Indicator	Titleisupport Indicator Pathway Indicator						
		,						

This s a streamlined report listing students that have a LE indicator of **"Y"** in the SAP. You are able to select the monthly reporting month during the current school year to view your students.

You may make as many selections desired to view students with indicators of "Y" in the SAP that was submitted to MSIS in the monthly reporting.

Note: A student can have more than one indicator selected to "Y", if they qualify for the services. *e.g.* A student can be a Immigrant, Migrant and LEP.

The report appears in PDF

• • 2 / 11 • • 101% • 📇 🔛 ç	> 👽 🛃	
	Studen	t Indicators Report
RHMOORE		2013 - 2014 MS1
April 17, 2014 Thursday, 04:19 PM		Page 65536 of *****
MSIS		
ID Last Name First Name		IEP
CO SCHOOL DIST REPORTING PERIO	DD 7/2013	
	Y	
	Y	
	Y	
	Y	
	Y	
	Y	
	Y Y	
	1	
	Y	
	Y	
	Y	
	Y	
	Y	
	Y	
	Y	

The student indicator is **"Y"** in the SAP and his/her information is displayed on this report for the reporting period at the top of the student list.

Properly identify the students listed. If any students are listed in error, forward a copy to the home school and request a change to the student indicator rom "Y" to "N". This report can be used for corrections before the next reporting period.

Note: Reset the ELL/LEP/EL/LE student indicator to "N" in the SAP after Month 9 data district submission is complete.

HOME LANGUAGE SURVEY*

The Office of Civil Rights (OCR) requires that LEAs identify limited English proficient (LEP) students in order to provide appropriate language instructional programs for them. Mississippi has selected the Home Language Survey as the method for the identification. The HLS must be administered to all students at enrollment.

LE Sc	EA: chool:	Date:					
	tudent's Name:	Grade:					
1.	What is/was the first language your child learned to s	peak?					
2.	Does the student speak a language(s) other than Eng (Do not include languages learned in school.)	glish?					
	\Box Yes \Box No If yes, specify the language(s):						
3.	What language does your child speak most often?						
4.	What language(s) is/are spoken in your home?						
	(If one or more of questions 1-4 indicate a language other than English, the student must be administered the W-APT).						
1.	When did your child first enter school in the USA? In	what state?					
	Name of School State	Dates Attended					
2.	Is the student attending the school as a foreign exchange						
3.	Has the student ever been in a bilingual educational or an English as a Second Language ESL) program in a school in the U.S.?						
4.	Did the student exit the program? Exit Date:						
Ра	arent/Guardian signature:						

Person completing this form (if other than parent/guardian):___

*The LEA has the responsibility under the federal law to serve students who are limited English proficient and need English instructional services. Given this responsibility, the LEA has the right to ask for the information it needs to identify English Language Learners (ELLs). As part of the responsibility to locate and identify ELLs, the LEA may conduct screenings or ask for related information about students currently enrolled in the school as well as from students who enroll in the LEA the future.

Immigrant

The Immigrant student indicator is selected in the SAP as "Y". The indicator must be selected in the SAP **BEFORE** the submission of the monthly student data file to MDE.

🍝 Mississippi 🤅	🛓 Mississippi Student Information System									
🙀 Mississippi Student Information System : View Student Record - Production - Enter Mode										
Elle Interfaces Maintenance Modules Reports Security Query Block Help										
Select	Select Details Emergency Incidents Enroll Transport Attendance Schedule Vocational Testing Program									
	Mississippi Student Information System View Student Record									
Dist	trict School	MSIS ID	Last Name	Fi	irst Name	M	I SSN	Birthda	te	
				[Dem	ographics]					
Gra		ace		Grad Year	Graduation	Type	Immunization Status	Birth State Parent/	Guardian	
										1
Rac			Race		Race	•		Race		
]			1
Add	dress 1		Address 2		Cour	nty	City, Sta	te Zip		
						-				
				[Indic	ators]					
Dist	trict School		Tech Sp Prep? Ed?	504? CEIS?	? IEP?	LEP? Gir	ted Type			
Title Elig			Titlel Titlel Science? Social?	Titlel ? Support?	Titlel Homeless1	Titlel ?Negl/Delq?	Migrant? Imr	migrant?	Student Indica	tor "Y"
				[Alias	es]					
Las	st Name	First Nam		-						
				A						
		_								

Title III, Part A Section 3301(6) defines Immigrant Children and Youth as individuals who-

- (a) are ages 3 through 21;
- (b) were not born in any state or U.S. territory;
- (c) have not been attending one or more schools in any one or more states in America or US Territories for more than three full academic years.

NEW! Are children (students) born to U.S. citizens abroad (e.g., children born on a military base overseas) considered immigrants?

YES... if they meet the above criteria's in the definition of immigrant.

Definition: Children that are born out of the United States or U.S. territory to parents or couples that are US citizens, born or naturalized, are to be identified as Immigrant.

Once a student has completed <u>three full</u> (consecutive) academic school years (MS public, private and homeschool, or any type of out of state school), she/he is no longer identified as Immigrant.

e.g. Academic school year is MS school attendance calendar = Aug thru May/June. Other states school attendance calendar may vary.

Only include summer school if the student is a Migrant and the classes are part of the Migrant Education Program.

Immigrant Report

MSIS, Reports, Student Data, Student Indicators, select Immigrant Indicator Run Report

近 Mississippi Student Information System		
🙀 Mississippi Student Information Systen	n : Main Screen - Production - Enter Mod	de .
Eile Interfaces Maintenance Modules	Reports Security Query Block Help	
Missi	Free Lunch Eligibility	
WISSI	Student Data	Initial Load Duplicate Students
	Personnel Data	Student Transcript
	Monthly Attendance	Unexcused Absences
	Career and Technical Education Data	* Eive or More Absences
_	Special Education Data	Gifted Students
	Einancial Data	Student Indicators
	District	CARNEGIE Unit with NO CREDIT
	Eederal Programs	Graduates/Completers
	MS Report Card	Enrollment and Attendance
	Superintendents Annual	Dropouts ·
	Personnel Snap Shot	Discipline/violence
	MOIO	Student Transfer
3	CICIN'	Student Roster
	Mississippi Student	Promotions
	Information System	Holding Area
	information system	Summer Activity
		Test Results
		Cohort

light Mississippi Student Information System								
Bississippi Student Information System : Report Selection Criteria Screen - Product	ion - Enter Mode							
Eile Interfaces Maintenance Modules Reports Security Query Block Help								
Mississippi Student I <mark>(Run Report)</mark> Syste Report Selection Criteria Screen								
Student Indicators								
District Name School Name								
All Districts VAI Schools								
MSIS ID Last Name First Name	MI							
Reporting Period School Year								
09 2014-2015								
Start Month End Month								
🔽 🔽 🔽 Display User Name	Gifted Type Indicator	Titleielig Indicator						
Start Year End Year Display Employee SSN	Vocationa Indicator	Titleiread Indicator						
Display Employee Salary	Technical Program Indicator Special Ed Indicator	Titleilang Indicator Titleimath Indicator						
School Type	LE Indicator	Titleihome Indicator						
ORegular OVocational OSPED	E Indicator	Titleinegdel Indicator Titleisocial Indicator						
	Migrant Indicator							
District Record Type	CEIS Indicator	Titleisupport Indicator						
OP OS ON	504 Indicator	Pathway Indicator						

The report appears in PDF. The students with an indicator of "Y" in the SAP will appear on this report.

Note: Reset the Immigrant student indicator to "N" in the SAP after Month 9 data district submission is complete.

Migrant

A Migrant indicator is selected in the SAP as "Y".

🖄 Mississ	🙆 Mississippi Student Information System								
ng Mississippi Student Information System : View Student Record - Production - Enter Mode									
Eile Inter	Elle Interfaces Maintenance Modules Beports Security Query Block Help								
		57 2-	┠╳╕	2					
Selec	t Details	Emergency	Incidents I	Enroll Trans	port Attendan	ce Schedule	Vocational	Testing Program	
	Mississippi Student Information System View Student Record								
	District School	MSIS ID	Last Name	First N	lame I	MI SSN	Birthda	te	
				[Demogra	phics]				
	Grade	Race			antine Trees	Immunization Status	Birth State Parent/	o	
	Level Gender R	kace		irad Year Grad	uation Type	Status	State Parent/	Guardian	
	Race		Race		Race		Race		
	Address 1		Address 2		County	City, Sta	te Zip		
				[Indicators	1				
	District School		Tech Sp Prep? Ed? 5	04? CEIS? IEF	P? LEP? G				
	District School		Prep? Ed? 5			ifted Type			
	Titlel Titlel Title	I Titlel	Titlel L	Titlel Title	I Titlel				
	Elig? Read? Matl		Science? Social?		eless?Negl/Delo	?Migrant? Imr	nigrant?		
							1		
				[Aliases]					
	Last Name	First Nam	ne MI	(_
)					
					Studoo	t Indicator '			
					Studen	t mulcator	1		

Title I, Part C

A Migrant child is 3-21 years of age and has not graduated from high school or obtained a GED. The child has parent(s), guardian(s), a spouse, or he/she is a migratory agricultural worker or fisher and has moved within the past thirty-six months from one school district to another to obtain work. The move has enabled the child, the child's guardian, spouse, or member of the child's immediate family to obtain temporary or seasonal employment in an agricultural or fishing activity as a principal means of livelihood.

If a student is enrolling in or has enrolled in the district and the district representative identifies the student as a potential migratory child, please contact the MDE, Office of Federal Programs, Branch Director immediately **before** selecting the indicator in the SAP as "Y".

Migrant Report

MSIS, Reports, Student Data, Student Indicators, select Migrant Indicator - Run Report

🖆 Mississippi Student Information System								
g Mississippi Student Information System : Report Selection Criteria Screen - Production - Enter Mode								
Elle Interfaces Maintenance Modules Reports Security Query Block Help								
Mississippi Student (<mark>Run Report)</mark> System Report Selection Criteria Screen								
Student Indicators								
District Name School Name								
		j						
All Districts VAI Schools								
MSIS ID Last Name First Name	M							
Reporting Period School Year								
09 2014-2015								
Start Month End Month		_						
Stat Year End Year Display User Name	Gifted Type Indicator	Titleielig Indicator						
Start Year End Year Display Employee SSN Display Employee Salary	Technical Program Indicator	Titleilang Indicator						
	Special Ed Indicator	Titleimath Indicator						
School Type	LE Indicator	Titleihome Indicator						
© Regular © Vocational © SPED	□ IE Indicator							
District Record Type	Immigrant Indicator	Titleiscience Indicator						
	CEIS Indicator	Titleisupport Indicator						
PP 95 PN	504 Indicator	Pathway Indicator						

Report appears in PDF.

Student Indicators Report						
RHMOORE	2013 - 2014	MSIS				
April 24, 2014 Thursday, 03:51 PM		Page 65536 of 65536				
MSIS ID Last Name First Na	MIGRANT					
	7/2013					
	У					
	END OF REPORT					

MSIS requires only the indicator to be selected to "Y" AFTER the student has been identified.

Migrant student data is captured, stored and reported in the MIS2000 database on behalf of the MDE at the Mississippi Migrant Education Service Center (MMESC), Mississippi State University. The system collects and stores Migratory data for the state of Mississippi and over 25 other states. Data collected in MIS2000 is shared with MDE and the U.S. Department of Education, Office of Migrant Education. MIS2000 is owned and operated by Management Services for Education Data (MS/EdD), Little Rock, AR.

Note: You will receive data reports from the Migrant Education Coordinator/MSU or a MDE/MSIS contact with a list of students that have been identified as migrant in the district. Please follow the instructions to properly identify the students as informed via email or letter. MDE is required to submit a biannual report on migratory students that are being educated in the state to the U.S. Department of Education, Office of Migrant Education.

Neglected or Delinquent

Enter MSIS, Modules, Student, View Student Data

🍰 Mississippi Student Information System								
🙀 Mississippi Student Information System : View Student Record - Production - Enter Mode								
Eile Interfaces Maintenance Modules Beports Security Query Block Help								
Select Details Emergency Incidents Enroll Transport Attendance Schedule Vocational Testing Program								
Mississippi Student Information System View Student Record								
District School MSIS ID Last Name First Name MI SSN Birthdate								
Grade [Demographics]								
Grade immunization Birth Level Gender Race Grad Year Graduation Type Status State Parent/Guardian								
Race Race Race Race								
Address 1 Address 2 County City, State Zip								
[Indicators]								
Tech Sp District School CTE? Prep? Ed? 504? CEIS? IEP? LEP? Gifted Type								
Elig? Read? Math? Lang? Science? Social? Support? Homeless? Negl/Delq?Migrant? Immigrant?								
[Aliases]								
Last Name First Name MI								

Title I, Part D – Subpart I (SEA) and Subpart II (District)

A Neglected Child as defined in section 1432; 4(A) of SESA:

• Children and youth ages 5-17 who reside in a public or private residential facility other than a foster home, whose operation is to care for children who have been committed to this institution or voluntarily placed there under State law, due to abandonment, neglect or death of parents/guardian.

A Delinquent Child as defined in section 1432; 4(B) of SESA:

Children and youth ages 15-21 who have been placed in a facility because they have been adjudicated to be delinquent or in need of supervision by court orders.

The student indicator is selected in the student package with a "Y" at the homeschool.

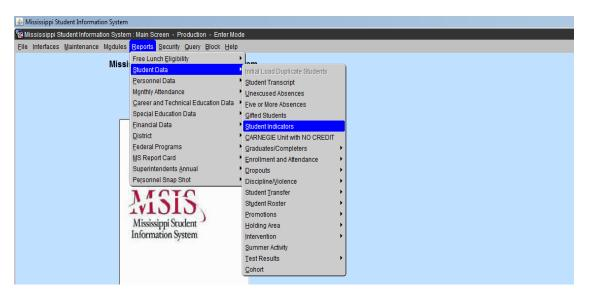
Note: Once a student has entered a Juvenile Detention Center (JDC) the indicator must be selected to "**Y**" and an incident identifying the student action is created and sent to MSIS within 72 hours. Then it is followed by the disposition of JDC with the duration days of stay at the facility. This information is sent from the homeschool as a Daily Student Data (DSD) file. The indicator must remain checked until the student returns to the homeschool. If a student has served only a weekend in the JDC, please check the indicator immediately and leave selected until the monthly student data file has been accepted at MDE, then change the student indicator to "**N**" in the SAP.

A student must **remain enrolled at the homeschool and marked present everyday** while in the JDC until they return to the homeschool. The student **must be released in MSIS** to the JDC or state approved coordinating facility that request a release of the MSIS ID.

Students **that have been sentenced to an adult correction facility or prison** must be removed from the homeschool enrollment with the appropriate dropout code with supporting court documentation.

Neglected or Delinquent Report #1

Enter MSIS, Reports, Student Data, Student Indicator



The screen appears to select a reporting month.

The reporting month is a school attendance month, not a calendar month.

Select the Titleinegdel Indicator

Mississippi Student Information System							
a Mississippi Student Information System : Report Selection Criteria Screen - Production - Enter Mode							
Eile Interfaces Maintenance Modules Reports Security Query Block Help							
Mississippi Student I <mark>Run Report</mark> h System Report Selection Criteria Screen							
Student Indicators							
District Name School Name							
All Districts VAll Schools							
MSIS ID Last Name First Name							
Reporting Period School Year							
09 2014-2015							
Start Month End Month							
🖉 Display User Name 🔤 Gifted Type Ind							
Start Year End Year Display Employee SSN Vocationa Indic							
Special Ed Indi	icator 🗖 Titleimath Indicator						
School Type	☐ Titleihome Indicator_ ☑ Titleinegdel Indicator						
CRegular OVocational OSPED Indicator Migrant Indicator							
District Record Type							
CEIS Indicator	└── Titleisupport Indicator └── Pathway Indicator						
- Joy Indicator	- during invitation						

Click the green light – Run Report

The report appears in PDF.

The report will list the students names whose indicator was selected as "**Y**" in the student package for the reporting month selected on the screen.

Adobe Reader	
idow Help	
Student Indicators Report	
RHMOORE 2013 - 2014	MSIS
May 14, 2014	Page 65536 of 65536
Wednesday, 04:23 PM	TITLE 1
	NEGDEL
MSIS ID Last Name First Name	IND
D REPORTING PERIOD 2/2013	
018-EARLY CHILDHOOD CENTER	
	Y
	У
HIGH	
	Y
	Y
MIDDLE	
	У
	Y
	Y
END OF REPORT	

The student will not be listed for a particular reporting month if the indicator is "N" in the SAP during that month.

e.g. Month 2 – student indicator is "Y" = student will appear on the report for Month 2 in MSIS

Month 3 – student indicator has been changed to "N" = student will not appear on the report for Month 3 in MSIS.

This occurs **after** the district has approved the MSD file for the month.

Neglected or Delinquent Report #2

🛓 Mississippi Student Information Syste g Mississippi Student Information System : Main Screen - Production - Enter Mode File Interfaces Maintenance Modules Reports Security Query Block Help Missi Free Lunch Eligibility Student Data Initial Load Duplicate Students Personnel Data Student Transcript Monthly Attendance Unexcused Absences Career and Technical Education Data Five or More Absences Special Education Data • Gifted Students Einancial Data Student Indicators District CARNEGIE Unit with NO CREDIT Federal Programs Graduates/Completers MS Report Card Enrollment and Attendance Superintendents Annual Dropouts Personnel Snap Shot Discipline/Violence Student Discipline MOTO Student Transfer Discipline Incident Student Roster 111010 Disposition Summary Promotions Incidents by Race/Gender Mississippi Student Holding Area Dispositions by Race/Gender Information System Intervention Summer Activity Test Results Cohort

Enter MSIS, Reports, Student Data, Discipline/Violence, Disposition Summary

This report will provide a list of students in which all dispositions were sent in a DSD file from the homeschool.

Incident: is the action/crime conducted by the student, on and/or off campus during the school year

Disposition: the punishment decided upon by the principal/ superintendent/school board to be completed by the student before returning to the classroom.

📥 Mississippi Student Inf	Mississippi Student Information System								
🙀 Mississippi Student In	a Mississippi Student Information System : Report Selection Criteria Screen - Production - Enter Mode								
Eile Interfaces Mainter	Elle Interfaces Maintenance Modules Beports Security Query Block Help								
Mississippi Student Information System Report Selection Criteria Screen									
•	Summary Rep								
District Name	9	School Name		_					
		All S	chools						
All Districts	All Schools								
MSIS ID	Last Name	First Name	MI						
Reporting Period	d School Year								
-		-							
Start Month	End Month								
08	05	Display User Name	Gifted Type Indicator	Titleielig Indicator					
Start Year	End Year	Display Employee SSN	Vocationa Indicator	Titleiread Indicator					
2013	2014	Display Employee Salary	Technical Program Indicator	Titleilang Indicator					
	(mw.1.1		Special Ed Indicator	Titleinath Indicator					
School Type			E Indicator	Titleinegdel Indicator					
Regular	Vocational	○ SPED	Migrant Indicator	Titleisocial Indicator					
District Record	Туре		Immigrant Indicator	Titleiscience Indicator					
@P @S	•N		CEIS Indicator 504 Indicator	Titleisupport Indicator Pathway Indicator					
			0011100000	i dannay maleator					

Click: Run Report

Start and End Month is a calendar month not the school reporting month.e.g. Start Month 8 = AugustEnd Month 5 = May

report appo	ears in PE	DF.	Calendar months selected on the Disposition Summary Screen			
		/				
22 / 52	100%					
KIIMOOKE		From 08/01/2013 to 05/31/2	2014 The number of dispositions submitted to MDE that MSIS ID.			
May 15, 2014 Thursday, 08	29 AM		Page 22 Inat MSIS ID.			
District		District Name				
School	040	School Name				
MSIS ID	туре	Disposition Name	No.of Dispositions			
	sus	Suspension	1			
	ALSCH	Alternative School	2			
	ISS	In school suspension	3			
	sus	Suspension	3			
	sus	Suspension	1			
	ISS	In school suspension In school suspension	1			
	ISS	In school suspension	4			
	JDC41	Juvenile Detention Center - Lee County	1			
	sus	Suspension	2			
	sus	Suspension	1			
	ALSCH	Alternative School	1			
	sus	Suspension	1			
	ISS	In school suspension	1			
	ISS	In school suspension	1			
	sus	Suspension	1			
	ISS	In school suspension Alternative School	2			
	sus	Suspension	1			
	ISS	In school suspension	1			
	ALSCH	Alternative School	1			
	JDC41	Juvenile Detention Center - Lee County	4			
	sus	Suspension	1			
	ALSCH	Alternative School	1			
	ISS	In school suspension	5			
	sus	Suspension	5			
	sus	Suspension	1			
	SUS	Suspension In school suspension	2			
	ALSCH	Alternative School	1			
	ISS	In school suspension	5			
	JDC41	Juvenile Detention Center - Lee County	1			
	sus	Suspension	5			
	ISS	In school suspension	9			
	sus	Suspension				

This reports list all students that were submitted with a disposition to MDE in daily student data (DSD) file.

Please print a copy of this report on June 1 and file with the district reports. Dispose of report after Month 1 has been submitted and approved for the upcoming new school year.

Note: Reset the Neglected and Delinquent student indicator to "N" in the SAP after Month 9 data district submission is complete.

Federal Programs Report

Multiple student indicators can be selected to produce a report of students with more than one program indicator.

🙀 Mississippi Student Information System : Report Selection Criteria Screen - Production - Enter Mode Eile Interfaces Maintenance Modules Reports Security Query Block Help ◥◨▰▰▰?▮ Mississippi Student II Run Report Report Selection Criteria Screen Student Indicators School Name District Name All Districts All Schools MSIS ID Last Name ____ MI First Name
 Reporting Period
 School Year

 09
 2014-2015
 Start Month End Month ✓ Titleielig Indicator
 ✓ Titleiread Indicator
 ✓ Titleirang Indicator
 ✓ Titleinang Indicator
 ✓ Titleinanth Indicator Display User Name Gifted Type Indicator Display Employee SSN □ Vocationa Indicator □ Technical Program Indicator □ Special Ed Indicator □ LE Indicator End Year Start Year Display Employee Salary Titleihome Indicator School Type IE Indicator Titleinegdel Indicator ORegular OVocational OSPED ✓ Titleisocial Indicator Migrant Indicator CEIS Indicator Titleiscience Indicator Titleisupport Indicator District Record Type OP OS ON Pathway Indicator 🖆 Mississippi Student Information System 6 Eile Interfaces Maintenance Modules Beports Security Query Block Help You can select all schools in the district or select a **□ < \$**2+× ,? **!** particular school in the district Mississippi Student Information System Report Selection Criteria Screen Student Indicators rict Nar All Schools All Districts All Schools ilid values for School MSIS ID Last Name d % Reporting Period School Year Name 2014-2015 09 💌 AMORY CAREER TECHNI AMORY HIGH SCHOOL AMORY MIDDLE SCHOOL AMORY SCHOOL DIST EAST AMORY SCHOOL Start Month End Month Display Us Display En Display En 012 g Indicator ad Indicator ng Indicator ath Indicator me Indicator ™e Indicator © Titleisocial Indicator © Titleiscience Indicator © Titleiscipport Indicator © Titleiscipport Indicator 001 004 End Year Start Year Eind QK Cancel School Type Migrant Indicator Migrant Indicator CEIS Indicator 504 Indicator District Record Type

MSIS, Reports, Student Data, Student Indicator, select as many as needed

The report appears in PDF with a "Y" indicator displayed for the program in which the student has been identified.

T2 getpiblik29/22 get - Adobe Reader File Edit (Wew Window Help									
-									
4 🔁 🖉 🖗	🗒 🖶 🖂 🍙 🌒 🔁 / 3 👄 🤅	101% 🔹 🔚 🔡 🔗 🐶	1 at a start of the start of th						
				h					
Ø	RHMOORE		2013 - 2014			MSI	s		
	April 24, 2014 Thursday, 04:14 PM					Page 65536 of *****	1		
	Indisday, 04114 PM								
	MSIS		MIGRANT	IMMIGRANT			- 1		
	ID Last Name First Name	DRTING PERIOD 1/2013					- 1		
	DREPO	JATING PERIOD 1/2013							
			N	Y					
			N	Y					
			N	Y					
	018-EARLY CHILDHOOD CENTER								
			N	Y					
			N	Y					
			N	Y			- 1		
	020-LAWHON ES								
			N	ч					
			N	У					
			N	Y					
			N	Х					
	023-MILAM ES	_					- 1		
			Y	N					
	027-PARKWAY ES	_							
			N	Y					
			N	Y			- 1		

Note: Students can have more than one indicator selected in the SAP.

Please run all federal program reports on a monthly basis to verify students that are enrolled or receiving services in a particular Title program. This report can be used to correct errors in terms of identifying students receiving or eligible for Title services and/or support.

Special Note: If an enrolled student receiving services from a Title program withdraws, transfers or drops out from the school or district, the student will remain present on the report. You cannot remove the student from the report. This is due to the enrolled and served request from the USDoE in regards to students that must be reported annually in CSPR (USDoE).

Please print and maintain a copy of this report and all federal reports listed previously in this manual until the next monthly data file has been submitted to MDE.

- Print a copy of the reports After the submission of Month 9 (end of school year) file to MDE on or before June 25.
- Please maintain copies of each report until **Month 1** of the upcoming **school year** has been **Approved**.
- **MSIS closes July 1 and reopens Aug 1** (dates are subject to change with proper notification). Access to MSIS data from the previous school year will not be accessible or only available in *view mode only*.
- All students listed on each report must be identified by **Month 1, September 30**, each school year in the SAP. Verification of students must be done monthly in MSIS.
- Please subscribe to MSIS Blast

MSIS District Timeline

Financial Exchange Transaction System (FETS)

- All district data due no later than October 15th

School Payment System (SPS)

- All district requests due by 12th of every month

Career and Technical Education

- District changes due last week of every month

Child Nutrition

- Districts must submit and correct student lunch data by mid-November
- Batch Processing of student lunch data files (October-November)

Mississippi Student Information Systems (MSIS)

- Personnel data
- Student-level data
- District-level data
- School Board member data
- Federal Programs data

JULY and AUGUST

- Summer School Files (SSD files)
- Initial Student Load Transaction files (ISL files)
- District personnel data (Public, Special, and Non-Public)
- District and school demographics
- Access to ACCRED Live Data Reports
- District must enter Pay Scale in MSIS by the last business day in July
- District Post Graduate Plan data

SEPTEMBER

- Districts must submit SSD files by noon September 30th
- Districts must submit ISL files by noon September 30th
- Any adjustments to graduates and completers and promotions must be updated on the Update Student Grades screen (Update Promotion tab) by September 30th, prior to Month 01 files being sent to MSIS
- Each school must have MSIS IDs and ownership of all students before submitting the Month 01 file
- Districts should start submitting Month 01 MDT and MSD files on September 30th
- Districts must enter and approve personnel data by September 30th
- Beginning September 1st certification update for MSIS is run daily
- Federal Program students (previous and new) *identified* in the SAP **before** monthly file submission
- Federal Program students verified in MSIS after the monthly file submission

OCTOBER

- Districts must clear Month 01 MSD files by October 15th
- Districts must continue to update personnel data
- Mississippi Adequate Education Program (MAEP) edits are run as districts are approved
- Districts must continue to update personnel data. Districts must approve personnel changes in order for MAEP edits to run at night
- Districts must update Special Education students using Special Education screens

- MAEP edits are run as districts are approved
- Federal Program students (previous and new) *identified* in the SAP *before* monthly file submission
- Federal Program students verified in MSIS after the monthly file submission

NOVEMBER

- Districts must clear Month 02 MSD files by November 10th
- Districts must continue to update personnel data. Districts must approve personnel changes in order for MAEP edits to run at night
- Districts must update Special Education students using Special Education screens
- MAEP edits are run as districts are approved
- Districts must submit and correct student lunch data by mid-November
- Summer Activity Deadline 3rd Monday by 12 noon
- Federal Program students (previous and new) *identified* in the SAP *before* monthly file submission
- Federal Program students *verified* in MSIS *after* the monthly file submission

DECEMBER

- MAEP edits are run as districts are approved
- On December 1st only DSD files are processed, all other files are held until the next day for processing
- Snapshot of December 1 Special Education data is taken
- Districts must clear Month 03 MSD files by December 10th
- Federal Program students *identified* in the SAP *before* monthly file submission
- Federal Program students **verified** in MSIS **after** the monthly file submission
- District Approval process for Month 04 files will not run until the snapshot is taken
- Data for Ed Directory is pulled from MSIS
- All districts (public, non-public, and special) must have all personnel data entered in MSIS by December 10th so the data can be included on the snapshot and Accreditation edits and all year-end personnel reports can run from the snapshot data
- Districts will continue to make updates to personnel in MSIS until the deadline on December 10th at which time the rights to General/Schedule Entry screen are taken away from the districts.
- Access to Special Education Student Update Screen is removed

JANUARY

- Access to ACCRED Live Data Reports is removed
- Districts must clear Month 04 MSD files by January 15th
- Rights to the General/Schedule Entry screen are restored
- Federal Program students (previous and new) *identified* in the SAP *before* monthly file submission
- Federal Program final **verification** of ELL students in MSIS for ELP testing <u>January 31</u> after district MSD approval.
- Federal Program students verified in MSIS after the monthly file submission

FEBRUARY

- Districts must clear Month 05 MSD files by February 10th
- Accreditation Edits are run for public, non-public, and special schools
- Federal Program students *identified* in the SAP *before* monthly file submission
- Federal Program students **verified** in MSIS **after** the monthly file submission

MARCH

- Districts must clear Month 06 MSD files by March 10th
- Federal Program students *identified* in the SAP *before* monthly file submission

- Federal Program students verified in MSIS after the monthly file submission

APRIL

- Districts must clear Month 07 MSD files by April 10th
- Federal Program students *identified* in the SAP *before* monthly file submission
- Federal Program students **verified** in MSIS **after** the monthly file submission

MAY

- Districts must clear Month 08 MSD files by May 10th
- District must enter next school year's calendar in MSIS District Events by May 30th
- Federal Program students *identified* in the SAP *before* monthly file submission
- Federal Program students **verified** in MSIS **after** the monthly file submission

JUNE

- Districts must clear Month 09 (10 days after student's last day of school)
- Federal Program students *identified* in the SAP *before* monthly file submission
- Federal Program students verified in MSIS after the monthly file submission
- Federal Programs reports printed and filed.
- Districts must use the Year End Student Transfer screen to move students from one school to another before records are built for the new school year. Last Day is **June 30th**.
- Districts must complete Summer Program Report Entry screen for all schools offering summer programs
- Districts may submit ISL files from June 1st to September 30th. This is only for students who are under the age of 7 and do not have a MSIS ID
- Districts must submit MSH file (Monthly Student Historical File) as soon as Month 9 is completed.
- MSIS closes July 1st

Glossary

Disposition: the disciplinary action decided upon by the school or district administration to be completed by a student before returning to the classroom.

Daily Student Data Transaction File - DSD – **This file must be** submitted on a daily basis if there are suspensions or expulsions for a student for a violent act OR if the status of a Special Education student changed. This file must be submitted within the month the issues occur (red).

Incident: the action/crime conducted by a student, on and off campus, during the school year that requires a disciplinary action to be decided upon by school or district administration.

Monthly Student Data Transaction File - MSD - This file contain students' schedules, demographics, emergency information, incidents, attendance, enrollments, withdrawals, class schedules, program indicators and grades with credits received. This information has been entered at the home school into the school administrative package.

Monthly Days Taught Data Transaction File - MDT – The file consist of how many days were taught at this school for each grade for this reporting period.

Reporting Period – the student school attendance month **NOT** a calendar month. Please refer to the district timeline listed above.

Student Administrative Package -SAP –is a district-level software package that allow school districts to manage student, personnel and other pertinent school data on a daily basis. The software must have the capabilities of exporting data into MSIS. School districts select and purchase the school software company. *MDE employees are strictly prohibited from the decision and purchasing of the software at the public and non-public district level. MDE employees are forbidden access to the software packages purchased by the districts.*

Start Month/End Month - Standard Calendar Months

Targeted Assistance School - primarily addressed in <u>section 1115 of Title I, Part A</u>, is one that receives Part A funds yet is ineligible or has chosen not to operate a Title I schoolwide program. The term "targeted assistance" signifies that the services are provided to a select group of children--those identified as failing, or most at risk of failing, to meet the State's challenging content and student performance standards--rather than for overall school improvement, as in schoolwide programs. Like schoolwide program schools, the goal of a targeted assistance school is to improve teaching and learning to enable Part A participants to meet the challenging State performance standards that all children are expected to master. To accomplish this goal, a targeted assistance program must be based on effective means for improving achievement of participating children; use effective instructional strategies that give primary consideration to extended-time strategies, provide accelerated, high-quality curricula, and minimize removing children from the regular classroom during regular school hours; coordinate with and support the regular education program; provide instruction by highly-qualified and trained professional staff; and implement strategies to increase parental involvement

Report Glossary

Holding Area Report – a report that is created in MSIS before the approval of the district MSD file and it allows verification of the data.

Holding Area Student Indicators - the report that is a list of students with a particular indicator selected in the SAP and/or last submitted in the MSD file that is in the Holding Area.

Holding Area Vocational Student Indicators - This report list student name, MSIS ID, Grade Level, Vocational Indicator, LEP Indicator, Capstone Indicator, Disabled Indicator, Disadvantaged Indicator, Nontraditional Indicator, Single Parent Indicator, and Displaced Homemaker Indicator for students in the selected school who have a Vocational Indicator of Y in the Holding Area.

Holding Area Student Entries - a list of each student's name, MSIS ID, and grade level alphabetically by school based on data in the Holding Area that were submitted with an entry code (E) in the MSD file.

Holding Area Student Withdrawals – a list of each student's name, MSIS ID, and grade level alphabetically by school based on data in the Holding Area that were submitted with a withdrawal code (T or Dropout) in the MSD file.

Holding Area Incidents/Dispositions - a list of an incident description and disposition code with totals of each that are listed in the Holding Area incidents/dispositions that were submitted in the MSD file.